Newburyport Public Schools The Port Where Tradition and Innovation Converge

FY22 Proposed Budget

Presentation to School Committee Public Hearing Tuesday, April 27, 2021

Superintendent Sean T. Gallagher

School Appropriations & Revolving

Revenue Sources	FY20 Adopted	FY21 Adopted	FY22 Proposed	Change	%
City Allocation/Medicaid	30,875,762	32,072,564	33,485,466	1,412,902	4.42%
Choice	702,917	1,026,955	1,003,829	71,484	31.28%
Circuit Breaker	902,299	1,124,900	1,109,318	-94,610	-11.85%
ABLE Grant	500,000	500,000	500,000	-15,582	-1.39%
Title 1	200,000	200,000	200,000		
Transportation	200,000	105,000	180,000	75,000	71.43%
Athletic Revolving	296,500	296,500	296,500		
Swasey	113,000	140,000	140,000		
Kindergarten Rev	379,240	50,000	300,000	250,000	500%
Pre-School Revolving	200,000	200,000	200,000		
Total Revenue	34,369,718	35,715,919	37,415,113	1,699,194	4.94%





✓ SALARIES \$28,205,460

✓ EXPENSES \$9,209,645

TOTAL

\$37,415,114





Newburyport Public Schools

Staffing Increases in Budget

Bresnahan School

1.0 Math Instruction Coach 1.0 Grade 3 Teacher

Molin School

1.0 Interventionist

1.0 Language Based Teacher

1.4 Instructional Assistants

Middle School

.3 Speech Language Teacher (from .7 to 1.0)

2.0 Spanish Teachers

.6 Reading Teacher

High School

.1 Reading Teacher

.2 Math Teacher

District

.5 OOD & Grade 8 Caseload Behavioral Health Specialist

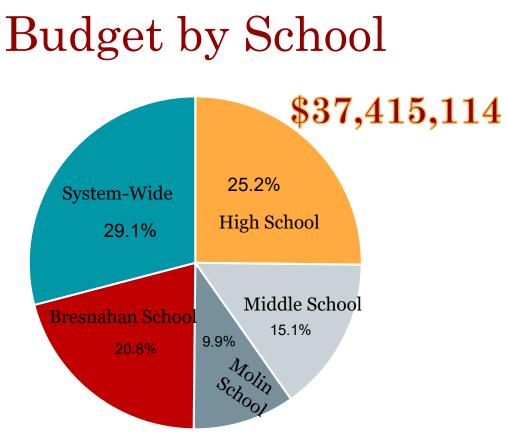
Budget Summary FY21 & FY22 by School

	FY21	FY22	Increase
High School	\$9,017,881	\$9,410,383	392,502
Nock Middle School	\$5,374,717	\$5,650,074	275,356
Molin School	\$3,423,821	\$3,697,967	$274,\!147$
Bresnahan School	\$7,432,159	\$7,777,577	345,419
System-Wide	\$10,467,342	\$10,879,113	411,711
TOTAL	\$35,715,919	\$37,415,114	1,699,194





Newburyport Public Schools



Percent of budget for each school

District Supplies, Staffing & Technology Budgeted in ESSER II

Technology:

HS Chargers	\$12,000
Software - Middle	\$15,612
SORA (Audio books)	\$1,000
Stem Scopes, Eureka K-8 Lexia, Google	
Work Study K3, SS Resource	\$60,000
Lit Core Reading	\$29,670
HS Software	\$14,911
Bresnahan Software	\$23,921
Chromebook Lease	\$50,626
FTB Chromebooks	\$48,814
6 th Grade Chromebooks	\$60,000
Zoom & Google	\$16,000
Enriching Students HS	\$7,000
PSAT Sophomore Students	\$5,000

Newburyport Public Schools

\$344,554

District Supplies, Staffing & Technology Budgeted in ESSER II

District & Staffing:

Digital Learning 1.0 \$20,000 Behavioral Specialist 1.0 \$100,000 **Dialogue Coach Stipend** \$20,000 Math Interventionist (FTB) \$65,000 Literacy Interventionist (Molin) \$65,000 Admin Mentoring \$30,000 Summer Program (Curriculum) \$32,480 **Reading Summer School** \$30,000 Math Coach Stipend \$10,000 Mass Teachers Retirement \$22,500

(Required)



District Supplies, Staffing & Technology Budgeted in ESSER II

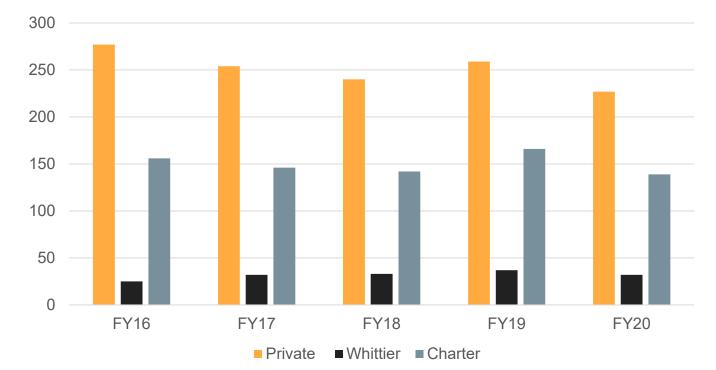
Instructional Materials/Contracted Services:

\$25,000
\$7,500
\$41,600
\$75,000
\$20,000
\$65,000
\$234,100
\$973,634
<i>\$0</i> ,001

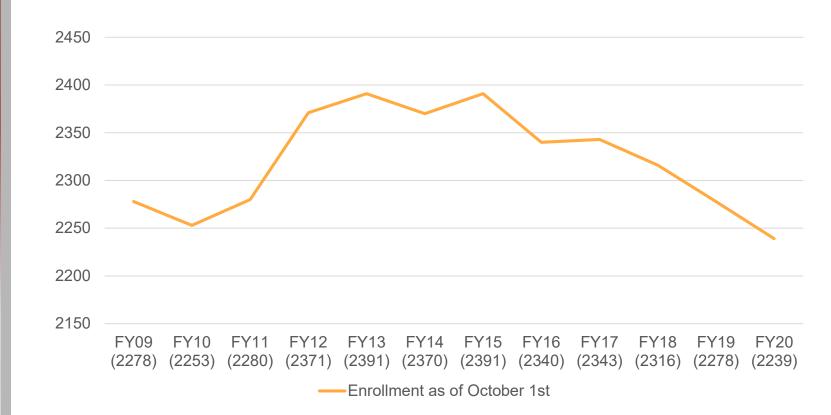


Newburyport **Public Schools**

Newburyport Students Attending Other Schools



Enrollment as of October 1^{st}



Priority List FY22

 Bresnahan 	Technology Integrator	\$65,000
✤ High	College & Career Counselor	\$65,000
 System-Wide 	Literacy Coordinator 6-12	\$80,000



Newburyport Public Schools

Total

\$210,000

